

for HVAC Equipment



### 763-428-3677 SupremeStands.com



### Mini Split Heat Pump Stand

MIN1627 (12" high)

18550 County Rd. 81 Maple Grove, MN 55369 763-428-3677

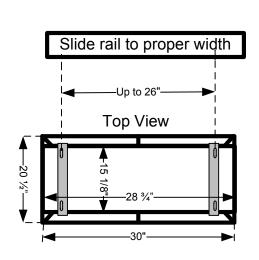
- Powder coat finish
- Rust resistant
- Stackable for space
- Fits 36 x 24" pad
- Hardware Included
- 400 lb capacity

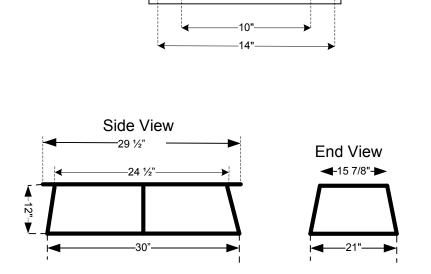




Adjustable top plate

2 ½"





5/16" hole

### Mini Split Heat Pump Stands

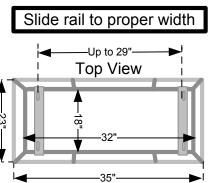
MIN1832 (10 high) MIN1832T (18" high)

- 18550 County Rd. 81 Maple Grove, MN 55369 763-428-3677
- steves@heatcool2.com

- Powder coat finish
- Rust resistant
- Stackable for space
- Hardware included
- 500 lb capacity

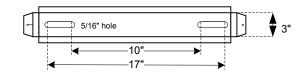
10" High Part # MIN1832 Pad Size: 24 x 36"

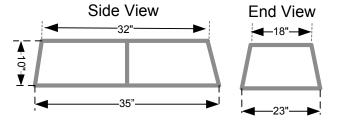






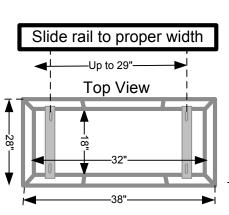
MIN1832 bracket

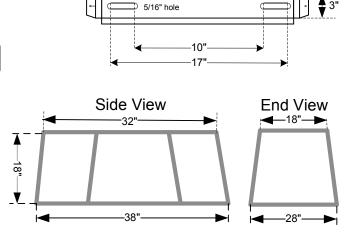




18" High Part # MIN1832T Pad Size: 30 x 40"









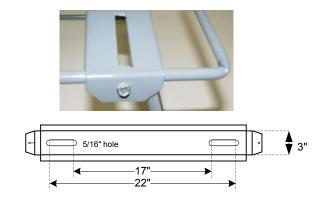
### Mini Split Heat Pump Stands

MIN2335 (10" high)

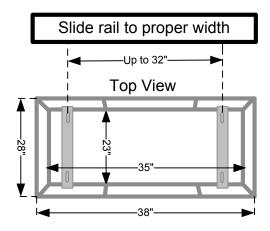
18550 County Rd. 81 Maple Grove, MN 55369 763-428-3677 steves@heatcool2.com

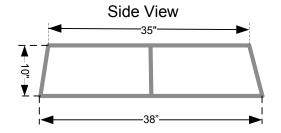


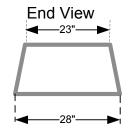
- Powder coat finish
- Rust resistant
- Stackable for space
- Hardware included
- 500 lb capacity



Mini Split Stand (gray) 10" High Part # MIN2335 Pad Size: 30 x 40"









18550 County Rd. 81

763-428-3677

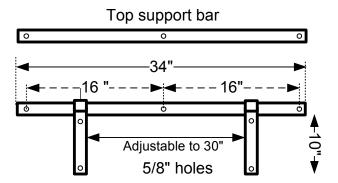
Maple Grove, MN 55369

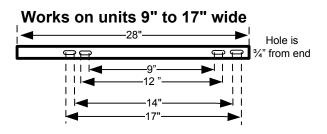
### **Mini Split Wall Bracket**

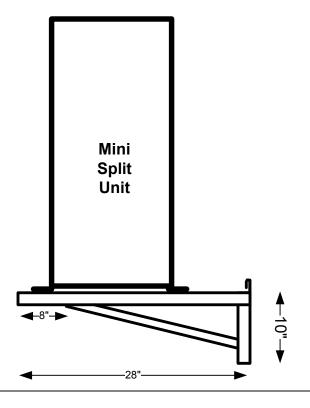
- Powder coat finish
- Rust resistant
- Sturdy wall bracket
- Hardware included
- 500 lb Max

#### Part # MWB2830

Hook and slide adjustable Mini Split Wall Brackets











Mounts on rubber grommets to stop vibration

#### **Hardware Include:**

- 4- 5/16 x 1 1/4 flanged bolts
- 4-5/16" flanged nuts
- 3- 1/2" x 4" anchor bolts w/washer
- 3- 1/2" x 4" Lag bolts w/washer (wood mount)
- 4- 1 1/2" x 1/2" rubber grommets

#### Instructions:

- 1. Slide hooked end of L shape bracket over the top bar.
- 2. Secure top bar to wood or concrete.
- 3. Spread leg to desired width and tighten bolts.
- 4. Insert rubber grommets in slotted holes.
- 5. Bolt unit to the bracket with 5/16 x 1 1/4" flange bolt

#### **Universal AC Wall Bracket**



18550 County Rd. 81 Maple Grove, MN 55369 763-428-3677

#### Part #ACWB-40

- Powder coat finish (rust resistant)
- Mounted on rubber vibration eliminators
- Sturdy wall bracket
- Hardware included
- (450 lb. max)

#### Part #ACWB-40

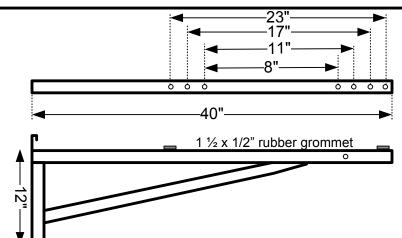
# Hook and slide adjustable AC wall bracket 34" Adjustable to 30" 5/8" holes

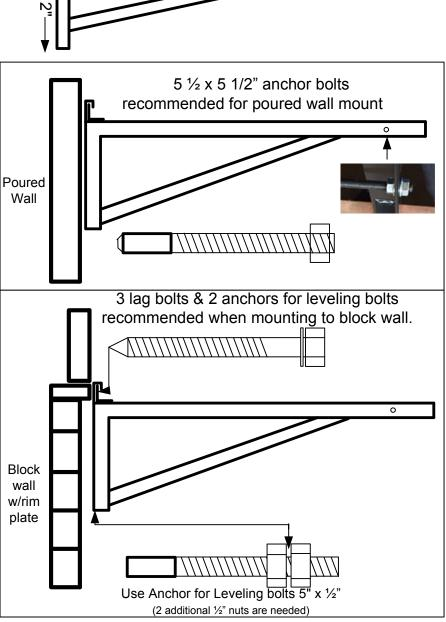




#### **Hardware Include:**

- 4- 1 ½" x ½ rubber grommet
- 4- 1" x #10 Screws
- 4- 3/16" bonded washers
- 5- 1/2" x 5 1/2" anchor bolts w/washer (concrete mount)
- 3- ½" x 5" lag bolts w/washer (wood mount)
- 1- 32" x 3/8" threaded rod w/4 nuts for spacer.








#### Reversible Stands for Air Conditions & **Heat Pumps Fits** Bryant, Carrier, Payne, etc.

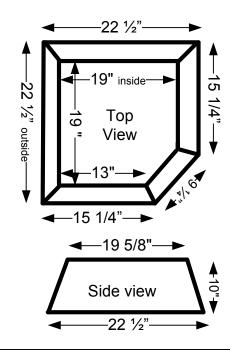
- Why under AC's
- Easier to service
- Keep dogs from urinating on unit
- Protect from mowing and weed whipping
- Keep mice out of unit
- Low ground or flooding

- Reversible
- **Powder coated**
- Distributes weight evenly
- Keeps from saddling
- Holds up to 2,000 lbs.
- Stackable (less space)
- Pallet quantity (42)
- Looks professional

#### Part#: HPS1923

Fits 23 x 23" unit 26 x 26" unit





#### Part#: HPS2430

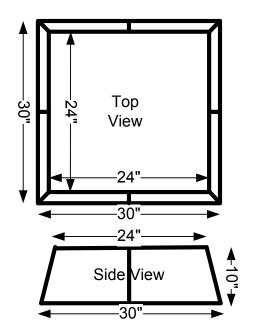
Fits 31 x 31" unit 35 x 35" unit



31 x 31" unit



35 x 35" unit





#### Reversible Heat Pump Stand

#### **Lennox Heat Pumps**

18550 County Rd. 81 Maple Grove, MN 55369 763-428-3677

- Reversible
- Powder coated
- Custom fit
- Looks professional
- Durable
- Holds up to 2,000 lbs.
- Stackable (less space)
- Pallet quantity (42)



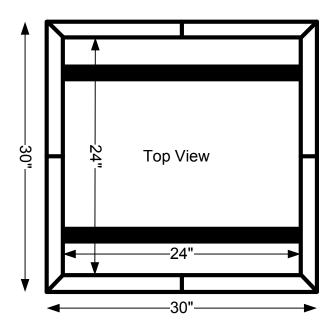
#### Why under AC's

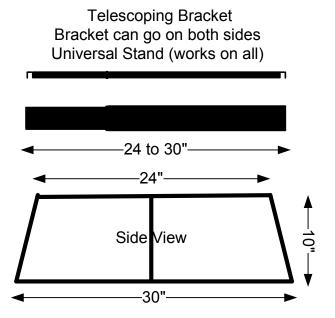
- Easier to service
- Keep dogs from urinating on unit
- Protect from mowing and weed whipping
- Keep mice out of unit
- Low ground or flooding

Part UNV2430 w/bracket fits

XP25, XP21, XP17, XP16, XP14, XP13, HPX14 units

24 x 24" & 28 x 28" units Lennox units 27 x 28" units 30 x 35 & 35 x 39" units 32 x 32" units







#### Reversible Heat Pump Stand

Fits Goodman, Amana, Daikin

18550 County Rd. 81 Maple Grove, MN 55369 763-428-3677

- Reversible
- Powder coated
- Looks professional
- Durable
- Holds up to 2,000 lbs.
- Stackable (less space)

#### Why under AC's

- Easier to service
- Keep dogs from urinating on unit
- Protect from mowing and weed whipping
- Keep mice out of unit
- Low ground or flooding

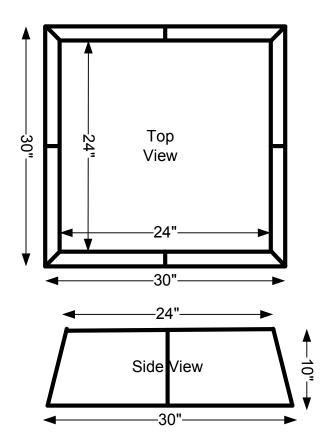
Part#: HPS2430

Fits 29 x 29" unit 35 ½" x 35 ½" units



29 x 29" unit

35 ½ x 35 ½" unit





- Reversible
- Powder coated
- Custom fit
- Looks professional
- Durable
- Holds up to 2,000 lbs.
- Stackable (less space)
- Pallet quantity (42)

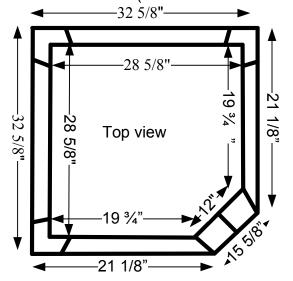
#### Reversible Heat Pump Stand

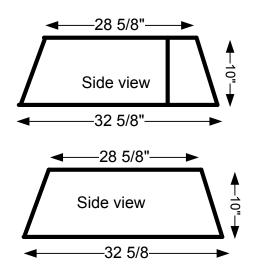
#### Rheem & Ruud Units

LEN2828 (fits 33 ¾ x 33 ¾ " & 35 ¾ x 35 ¾" units) HPS1923 (fits 29 ¾ x 29 ¾" unit)



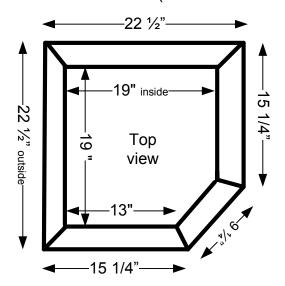
#### LEN2828 Part # (fits 33 ¾ x 33 ¾ " & 35 ¾ x 35 ¾ units)

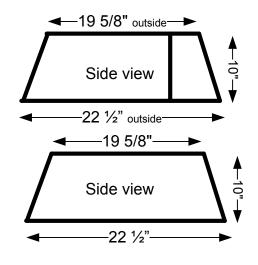






#### HPS1923 Part # (fits 29 \(^4\) x 29 \(^4\)" units)







#### Reversible Heat Pump Stands

Fits all Trane and American Standard Heat Pumps

18550 County Rd. 81 Maple Grove, MN 55369 763-428-3677

- Reversible
- Powder coated
- Custom fit
- Looks professional
- Durable
- Holds up to 2,000 lbs.
- Stackable (less space)
- Pallet quantity (42)

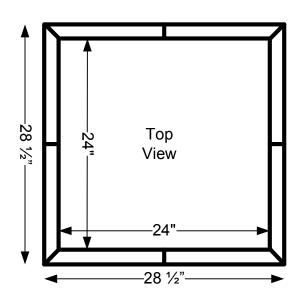
#### Why under AC's

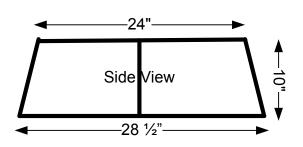
- Easier to service
- Keep dogs from urinating on unit
- Protect from mowing and weed whipping
- Keep mice out of unit
- Low ground or flooding

Part HPS2428 Fits 33 x 30" 37 x 34"



33 x 30" unit







Universal Reversible Heat Pump Stand Part # UNV2430

18550 County Rd. 81 Maple Grove, MN 55369 763-428-3677

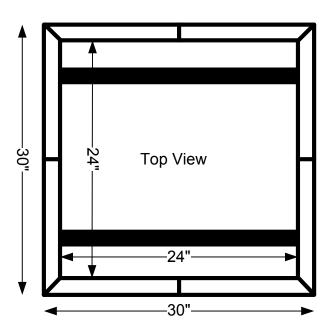
- Reversible adjustable brackets
- Powder coated
- Looks professional
- Durable

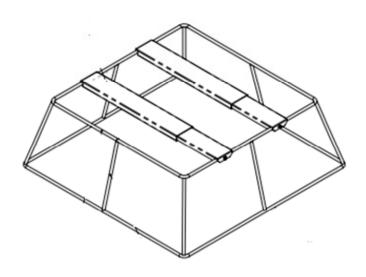
Why under AC's

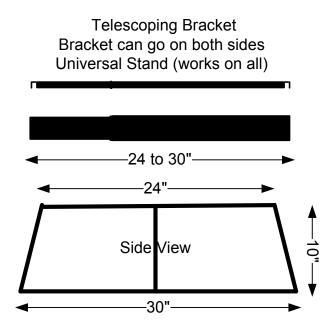
- Easier to service
- Keep dogs from urinating on unit
- Protect from mowing and weed whipping
- Keep mice out of unit
- Low ground or flooding

Part UNV2430 JCI, Nordyne & Bosch units









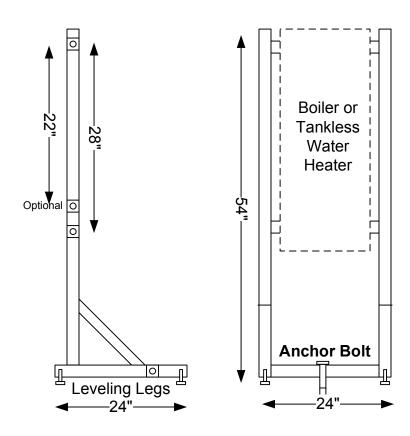


18550 County Rd. 81 Maple Grove, MN 55369 763-428-3677 steves@heatcool2.com

### Universal Boiler and Tankless Water Stand

Part Number: BS2454

- Adjustable legs for leveling
- Easy assembly
- Powder coated finish
- Hardware included
- 1 ½ x 1 ½" sq. tube
- 300 lb max





#### Instructions:

Install the crossbar with ½" holes on the bottom for anchor bolt Install top two crossbars with bolts included and tighten. (optional height) Self taping included for mounting the boiler Anchor bolt is not included (required when boiler is over 200 pounds.)

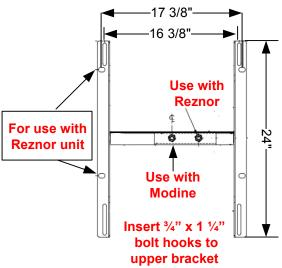
for HVAC Equipment

18550 County Rd. 81 Maple Grove, MN 55369 763-428-3677

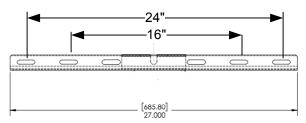
#### **Unit Heater Bracket**

Part Number: UH24-UNV

- Mount upper bracket to ceiling
- Attach lower bracket to unit
- Simply hook unit to upper bracket and tighten
- Hardware included with powder coat finish
- Rotates to any angle
- Carriers up to 400 lb.
- Works with Modine, Reznor, Sterling and most brands



Lower Bracket (bolts to unit) using 3/4 x 3/8" bolts & washers



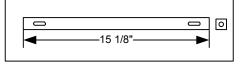
Ceiling Bracket (bolts to ceiling)
Using 2 ½" x 3/8 lag bolts & washers

Hardware included

- 1- 1/2" x 1-1/4" flange bolt
- 2- 2 ½ x 3/8 lag bots
- 4- 3/4 x 3/8 bolts
- 4-3/8 locking nuts
- 10-3/8 bonded washers
- 2- safety brackets
- to level unit

Available parts for Modine & Reznor

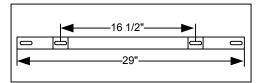
Part # R-Angle M-Angle Modine HD100 & 125 requires Part # M-Angle



Hardware included

- 4- 3/4 x 3/8 bolts
- 4-3/8 locking nuts
- 8-3/8 bonded washers

Reznor UDX150-400 requires Part # R-Angle



Hardware included

- 4- 3/4 x 3/8 bolts
- 4-3/8 bonded washers



Modine Hot Dawg 30 to 75,000 btu



Modine Hot Dawg 100 to 125,000 btu Use M-Angle



Reznor UDX & UDZ 30 to 125,000 btu



Reznor UDX & UDZ 150 to 400,000 btu Use R-Angle

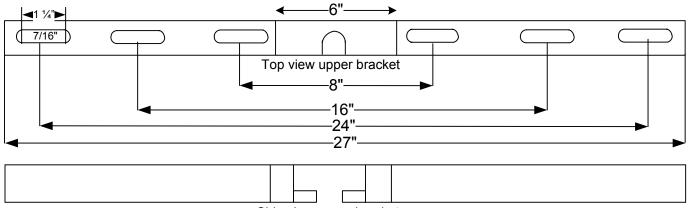
# Supreme Stands for HVAC Equipment

18550 County Rd. 81 Maple Grove, MN 55369 763-428-3677

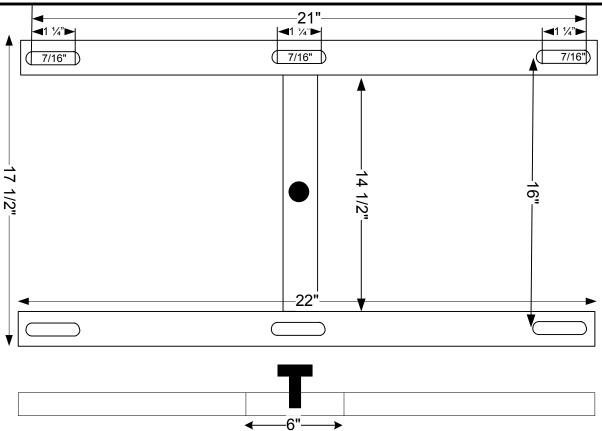
#### **Unit Heater Bracket**

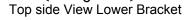
#### Part Number: UH22

- Mount upper bracket to ceiling
- Attach lower bracket to unit
- Simply hook unit to upper bracket and tighten
- Hardware included with powder coat finish
- Rotates to any angle
- Carriers up to 300 lb.









Hardware included

- 2-  $2\frac{1}{2} \times \frac{3}{8} \log bots$
- 4- 3/4 x 3/8 bolts
- 4- 3/8 nuts
- 10-3/8 bonded washers
- 2- safety brackets

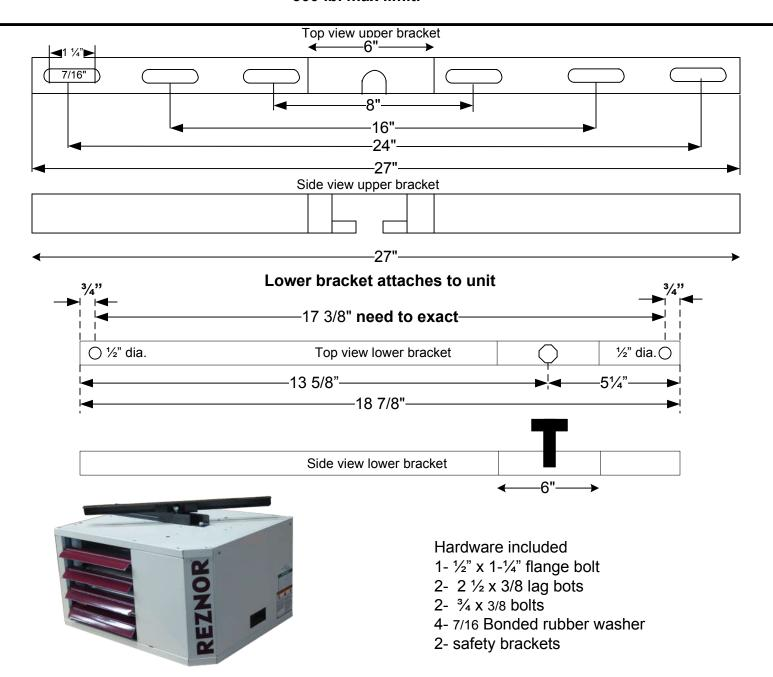




#### **Quick Hanging Unit Heater Bracket**

Part Number: UH21-R

- Mount upper bracket to ceiling
- Attach lower bracket to unit
- Simply hook unit to upper bracket and tighten
- Hardware included with powder coat finish
- Rotates to any angle
- Fits UDAP 30 to 125,000 btu's
- 300 lb. max limit.





Part # RW-3/4
This ratcheted-end wrench works best



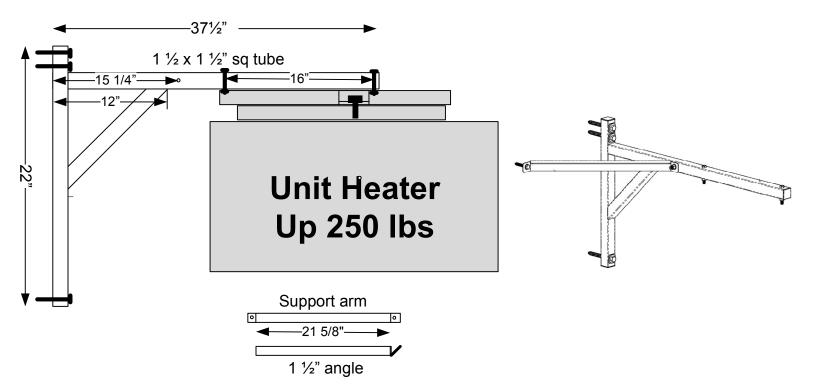
#### 36" Unit Heater Wall Brackets

**Ceiling Bracket not included** 

#### **Used With:**

UH22, UH21-R, UH28-R & UH24UNV ceiling bracket Ceiling bracket is bolted to upper arm of wall bracket Simply hook unit to upper bracket and tighten Hardware included with powder coat finish Rotates to any angle 250 lb max

#### Part Number: UHWB-36



#### Instructions:

- 1. Using  $\frac{1}{2}$ " Lag bolts provided, bolt UHWB-36 securely to stud or solid up right wall. (very import to have this bolted securely.)
- 2. Using 3/8" x 2  $\frac{1}{2}$ " bolt, bolt the support arm to UHWB-36.
- 3. Using 3/8" x 2  $\frac{1}{2}$ " lag bolt, bolt support arm firmly to the wall.
- 4. Mount ceiling bracket to the UHWB-36 as shown in the picture.
- 5. Hang Unit Heat and turn to desired angle.

#### Hardware:

- $3 \frac{1}{2} \times 5$ " lag bolts with washer
- 3 3/8 x 2  $\frac{1}{2}$ " bolts with fender washer, washer & Nylock Nut
- 1 3/8 x 2 1/2" lag with washer




Guard for furnace & water heater vents


18550 County Rd. 81 Maple Grove, MN 55369 763-428-3677

# 2 & 3" PVC Furnace & Boiler Exhaust Test Port Cover


Part # 2" TPC Part # 3" TPC

- No more taping over holes
- Reduce your liability
- Made for the professionals.



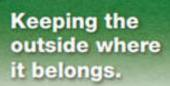






#### Concentric Vent Screen Kit Part # CV-2 DVS Part # CV-3 DVS

Diamonds are a home's best friend.



Birds, squirrels, chipmunks, bats and other animals often seek a warm nest in furnace and water heater exhaust vents, not only causing a mess, but a costly service call too.

Our patent-pending Diamond Vent Screens are specially designed to let these varmints know homeowners aren't interested in having them over for a visit. Designed with furnace and water heater exhaust pipes in mind, our screens keep birds and small animals where they belong – outside.

In addition, **Diamond Vent Screens** prevent children from placing landscaping rocks and small toys inside exhaust pipes while playing outside. The screens come in four sizes:



Screen size	Actual diameter	Part #
2"	2 3/8"	DVS-2
2.5*	2 7/8"	DVS-2.5
3"	3 1/2"	DVS-3
4"	4 1/2"	DVS-4

Trust **Diamond Vent Screen** to protect your home from unwelcome visitors.

Contact us at 763.428.3677 for more information.

Buy online at DiamondVentScreen.com



Guard for furnace & water heater vents



Part # CV-2 DVS (fit 2" concentric vent)

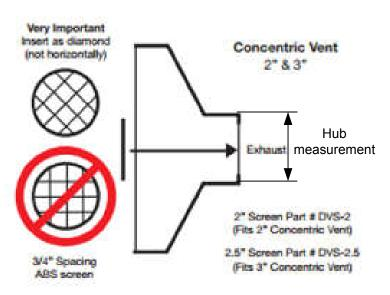
Hub measurement 2 ¾"

Part # CV-3 DVS (fit 3" concentric vent)

Hub measurement 3 ¼"

1" metal flange against the house.

Without exaggeration, you will instantly appreciate the functionality and reliability of Diamond Vent Screens.



# Diamonds are a home's best friend.



Our patent-pending **Diamond Vent Screens** are specially designed to let these varmints know homeowners aren't interested in having them over for a visit. Designed with furnace and water heater exhaust pipes in mind, our screens keep birds and small animals where they belong – outside.

In addition, **Diamond Vent Screens** prevent children from placing landscaping rocks and small toys inside exhaust pipes while playing outside. The screens come in four sizes:



Screen size	Actual diameter	Part #
2"	2 3/8"	DVS-2
2.5"	2 7/8"	DVS-2.5
3"	3 1/2"	DVS-3
4"	4 1/2"	DVS-4

Trust **Diamond Vent Screen** to protect your home from unwelcome visitors.

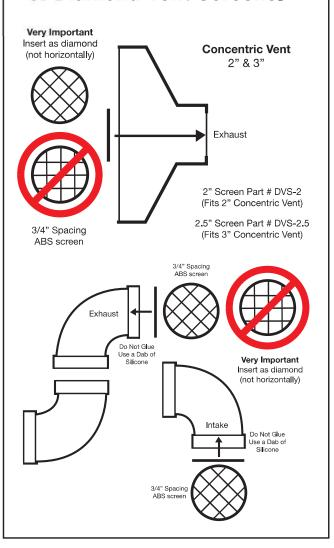
Contact us at 763.428.3677 for more information.

Buy online at DiamondVentScreen.com



Guard for furnace & water heater vents

# Without exaggeration, you will instantly appreciate the functionality and reliability of Diamond Vent Screens.



### **Diamond Vent Screen Product Advantages**

- Easy to install
- Cost effective
- Protect against restricted pipes
- Keeps animals and objects out
- Provides safety and protection
- Prevents costly service calls, saving you time and money